# Date created, 06/30/2017 - Subject to change. © Belimo Aircontrols (USA), Inc.

# B207B, 2-Way, Characterized Control Valve Chrome Plated Brass Ball and Nickel Plated Brass Stem







WARRANT

Technical Data	
Service	chilled, hot water, up to 60% glycol
Flow Characteristic	equal percentage
Controllable Flow Range	75°
Size [mm]	0.5" [15]
End Fitting	NPT female ends
Body	forged brass, nickel plated
Ball	chrome plated brass
Stem	nickel plated brass
Stem Packing	EPDM (lubricated)
Seat	Teflon® PTFE
Seat O-ring	EPDM (lubricated)
Characterized Disc	TEFZEL®
Body Pressure Rating [psi]	600
Media Temperature Range	0°F to 250°F [-18°C to 120°C]
(Water)	
Max Differential Pressure (Water)	50 psi (345 kPa)
Close-Off Pressure	200 psi
Cv	0.3
Weight	0.4 lb [0.2 kg]
Leakage	0% for A to AB
Servicing	maintenance free



# **Application**

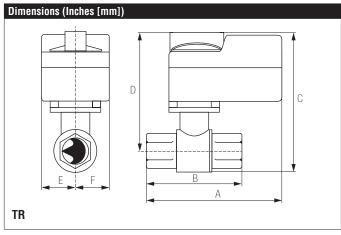
This valve is typically used in air handling units on heating or cooling coils, and fan coil unit heating or cooling coils. Some other common applications include Unit Ventilators, VAV box re-heat coils and bypass loops. This valve is suitable for use in a hydronic system with variable flow.

**Suitable Actuators** 

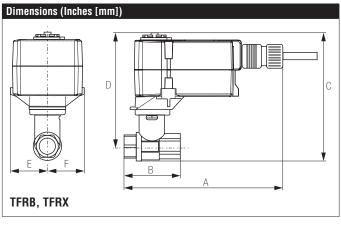
	Non-Spring	Spring
B207B	TR, LR	TFR, LF



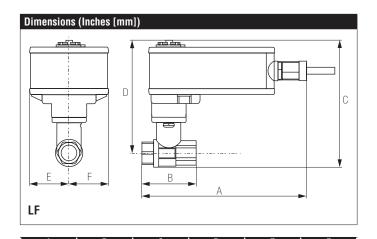
Α	В	С	D	E	F	H1	H2
9.4"	2.38"	5.19"	4.61"	1.3"	[33]	1.18"	1.1" [28]
[239]	[60]	[132]	[117]		[]	[30]	











7.92" [201] | 2.38" [60] | 5.67" [144] | 5.09" [129]

# TR24-SR US

# Modulating, Non-Spring Return, 24 V, for 2 to 10 VDC or 4 to 20 mA





24 VAC ± 20%, 50/60 Hz, 24 VDC ± 10%
0.5 W
1 VA (class 2 power source)
3ft [1m], 18 GA plenum rated cable
electronic throughout full rotation
2 to 10 VDC, 4 to 20 mA w/ ZG-R01 (500 $\Omega$ , 1/4 W resistor)
100 k $\Omega$ for 2 to 10 VDC (0.1 mA), 500 $\Omega$ for 4 to 20 mA
90°
reversible with protected switch
integrated into handle
push down handle
90 sec
-22°F to 122°F [-30°C to 50°C]
-40°F to 176°F [-40°C to 80°C]
NEMA type 1 / IP40
cULus acc. to UL60730-1A/-2-14, CAN/CSA E60730-1:02, CE acc. to 2004/108/EC and 2006/95/EC
<35 dB (A)
maintenance free
ISO 9001

 $\uparrow$  Rated impulse voltage 500V, Control pollution degree 2, Type of action 1. NOTE: Response Sensitivity is 75 mV





## Modulating, Non-Spring Return, 24 V, for 2 to 10 VDC or 4 to 20 mA

### Wiring Diagrams



## X INSTALLATION NOTES



Provide overload protection and disconnect as required.

Only connect common to negative (-) leg of control circuits.



Actuators may also be powered by 24 VDC.



A 500  $\Omega$  resistor (ZG-R01) converts the 4 to 20 mA control signal to 2 to 10 VDC.



Actuators may be connected in parallel if not mechanically linked. Power consumption and input impedance must be observed.



Meets cULus requirements without the need of an electrical ground connection.



### WARNING! LIVE ELECTRICAL COMPONENTS!

During installation, testing, servicing and troubleshooting of this product, it may be necessary to work with live electrical components. Have a qualified licensed electrician or other individual who has been properly trained in handling live electrical components perform these tasks. Failure to follow all electrical safety precautions when exposed to live electrical components could result in death or serious injury.

