B209B, 2-Way, Characterized Control Valve Chrome Plated Brass Ball and Nickel Plated Brass Stem







\sim		
WARRA	NEAR	

Technical Data	
Service	chilled, hot water, up to 60% glycol
Flow Characteristic	equal percentage
Controllable Flow Range	75°
Size [mm]	0.5" [15]
End Fitting	NPT female ends
Body	forged brass, nickel plated
Ball	chrome plated brass
Stem	nickel plated brass
Stem Packing	EPDM (lubricated)
Seat	Teflon® PTFE
Seat O-ring	EPDM (lubricated)
Characterized Disc	TEFZEL®
Body Pressure Rating [psi]	600
Media Temperature Range	0°F to 250°F [-18°C to 120°C]
(Water)	
Max Differential Pressure (Water)	50 psi (345 kPa)
Close-Off Pressure	200 psi
Cv	0.8
Weight	0.4 lb [0.2 kg]
Leakage	0% for A to AB
Servicing	maintenance free
	Service Flow Characteristic Controllable Flow Range Size [mm] End Fitting Body Ball Stem Stem Packing Seat Seat O-ring Characterized Disc Body Pressure Rating [psi] Media Temperature Range (Water) Max Differential Pressure (Water) Close-Off Pressure Cv Weight Leakage



Application

This valve is typically used in air handling units on heating or cooling coils, and fan coil unit heating or cooling coils. Some other common applications include Unit Ventilators, VAV box re-heat coils and bypass loops. This valve is suitable for use in a hydronic system with variable flow.

Suitable Actuators

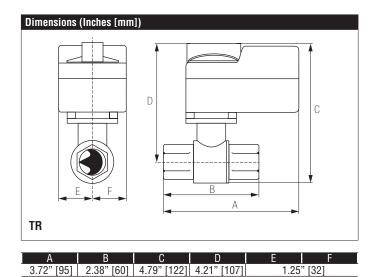
	Non-Spring	Spring		
B209B	TR, LR	TFR, LF		

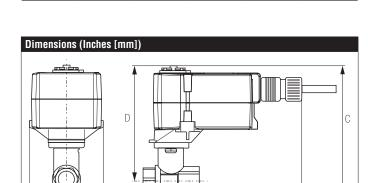


Α	В	С	D	E	F	H1	H2
9.4"	2.38"	5.19"	4.61"	1.3"	[33]	1.18"	1.1" [28]
[239]	[60]	[132]	[117]		[]	[30]	

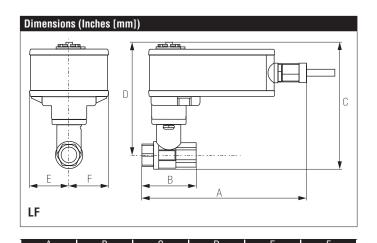


TFRB, TFRX





А	В	С	D	E	F	
6.59" [167]	2.38" [60]	4.9" [124]	4.32" [110]	1.53	" [38]	



7.92" [201] | 2.38" [60] | 5.67" [144] | 5.09" [129]

LRB24-3 On/Off, Floating Point, Non-Spring Return, 24 V





24 VAC, ±20%, 50/60 Hz, 24 VDC, ±10%
1.5 W
0.2 W
2.5 VA (class 2 power source)
3ft [1m], 18 GA plenum cable with 1/2" conduit connector
electronic thoughout 0° to 90° rotation
600 Ω
90°
reversible with built-in switch
integrated into handle
external push button
90 sec
-22°F to 122°F [-30°C to 50°C]
-40°F to 176°F [-40°C to 80°C]
NEMA 2, IP54, UL Enclosure Type 2
cULus acc. to UL60730-1A/-2-14, CAN/CSA E60730-1:02, CE acc. to 2004/108/EC
<35 dB (A)
maintenance free
ISO 9001



Wiring Diagrams



X INSTALLATION NOTES



Provide overload protection and disconnect as required.



Actuators may be connected in parallel. Power consumption and input impedance must be observed.



Actuators may also be powered by 24 VDC.



Actuators Hot wire must be connected to the control board common. Only connect common to neg. (-) leg of control circuits. Terminal models (-T) have no-feedback.



Actuators with plenum cable do not have numbers; use color codes instead.



Meets cULus requirements without the need of an electrical ground connection.



WARNING! LIVE ELECTRICAL COMPONENTS!

During installation, testing, servicing and troubleshooting of this product, it may be necessary to work with live electrical components. Have a qualified licensed electrician or other individual who has been properly trained in handling live electrical components perform these tasks. Failure to follow all electrical safety precautions when exposed to live electrical components could result in death or serious injury.

