B209B, 2-Way, Characterized Control Valve Chrome Plated Brass Ball and Nickel Plated Brass Stem





A RANK
WARRANTY

Technical Data	
Service	chilled, hot water, up to 60% glycol
Flow Characteristic	equal percentage
Controllable Flow Range	75°
Size [mm]	0.5" [15]
End Fitting	NPT female ends
Body	forged brass, nickel plated
Ball	chrome plated brass
Stem	nickel plated brass
Stem Packing	EPDM (lubricated)
Seat	Teflon® PTFE
Seat O-ring	EPDM (lubricated)
Characterized Disc	TEFZEL®
Body Pressure Rating [psi]	600
Media Temperature Range	0°F to 250°F [-18°C to 120°C]
(Water)	
Max Differential Pressure (Water)	50 psi (345 kPa)
Close-Off Pressure	200 psi
Cv	0.8
Weight	0.4 lb [0.2 kg]
Leakage	0% for A to AB
Servicing	maintenance free



Application

This valve is typically used in air handling units on heating or cooling coils, and fan coil unit heating or cooling coils. Some other common applications include Unit Ventilators, VAV box re-heat coils and bypass loops. This valve is suitable for use in a hydronic system with variable flow.

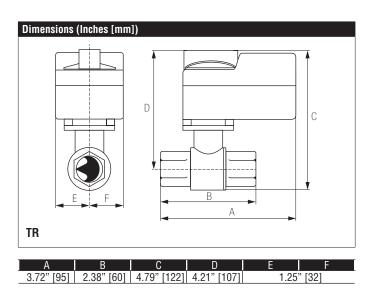
Suitable Actuators				
	Non-Spring	Spring		
B209B	TR, LR	TFR, LF		

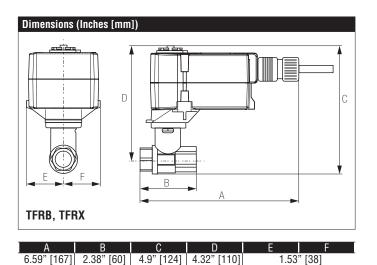


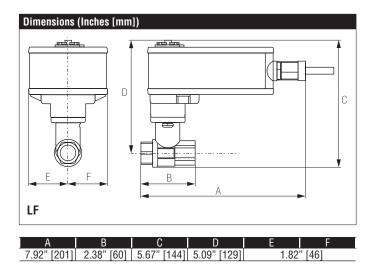
	А	В	С	D	E	F	H1	H2
	9.4"	2.38"	5.19"	4.61"	1.3"	[33]	1.18"	1.1" [28]
_	[239]	[60]	[132]	[117]			[30]	



B209B, 2-Way, Characterized Control Valve Chrome Plated Brass Ball and Nickel Plated Brass Stem











Technical Data			
Power Supply	24 VAC, ±20%, 50/60 Hz, 24 VDC, ±10%		
Power Consumption Running	2.5 W		
Power Consumption Holding	1 W		
Transformer Sizing	4 VA (class 2 power source)		
Electrical Connection	(2) 3ft [1m], 18 GA appliance cables with 1/2" conduit connectors		
Overload Protection	electronic throughout 0° to 95° rotation		
Input Impedance	1000 Ω (0.6 W)		
Feedback Output U	No Feedback		
Angle of Rotation	Max. 95°, 90°		
Direction of Rotation (Motor)	reversible with built-in switch		
Direction of Rotation (Fail-Safe)	reversible with CW/CCW mounting		
Position Indication	visual indicator, 0° to 95° (0° is full spring return position)		
Running Time (Motor)	95 sec		
Running Time (Fail-Safe)	<25 sec		
Ambient Humidity	max. 95% RH non-condensing		
Ambient Temperature Range	-22°F to 122°F [-30°C to 50°C]		
Storage Temperature Range	-40°F to 176°F [-40°C to 80°C]		
Housing	NEMA 2, IP42, UL Enclosure Type 2		
Housing Material	UL94-5VA		
Agency Listings†	cULus acc. to UL60730-1A/-2-14, CAN/CSA E60730-1:02, CE acc. to 2004/108/EC and 2006/95/EC		
Noise Level (Motor)	<35 dB (A)		
Noise Level (Fail-Safe)	<62 dB (A)		
Servicing	maintenance free		
Quality Standard	ISO 9001		
Weight	1.8 lb [0.8 kg]		
Auxiliary switch	1 x SPDT, 3A resistive (0.5A inductive) @ 250 VAC, adjustable 0° to 95°		
Degree of Protection IEC/EN	IP54		

†Rated Impulse Voltage 800V, Type of action 1.AA, Control Pollution Degree 3





 $\widehat{\mathsf{A}}$ Actuators with appliance cables are numbered.

Provide overload protection and disconnect as required.

Actuators may be connected in parallel. Power consumption and input impedance must be observed.



4

Actuators may also be powered by 24 VDC.

Actuators Hot wire must be connected to the control board common. Only connect common to neg. (-) leg of control circuits. Terminal models (-T) have no-feedback.



One built-in auxiliary switch (1x SPDT), for end position indication, interlock control, fan startup, etc.



Apply only AC line voltage or only UL-Class 2 voltage to the terminals of auxiliary switches. Mixed or combined operation of line voltage/safety extra low voltage is not allowed.

Meets cULus requirements without the need of an electrical ground connection.

WARNING! LIVE ELECTRICAL COMPONENTS!

During installation, testing, servicing and troubleshooting of this product, it may be necessary to work with live electrical components. Have a qualified licensed electrician or other individual who has been properly trained in handling live electrical components perform these tasks. Failure to follow all electrical safety precautions when exposed to live electrical components could result in death or serious injury.

