# Date created, 10/27/2017 - Subject to change. Belimo Aircontrols (USA), Inc.

# **B214**, **2-Way**, **Characterized Control Valve** Stainless Steel Ball and Stem







WARRANTY

Technical Data	
Service	chilled, hot water, up to 60% glycol
Flow Characteristic	equal percentage
Controllable Flow Range	75°
Size [mm]	0.5" [15]
End Fitting	NPT female ends
Body	forged brass, nickel plated
Ball	stainless steel
Stem	stainless steel
Stem Packing	EPDM (lubricated)
Seat	Teflon® PTFE
Seat O-ring	EPDM (lubricated)
Characterized Disc	TEFZEL®
Body Pressure Rating [psi]	600
Media Temperature Range	0°F to 250°F [-18°C to 120°C]
(Water)	
Max Differential Pressure (Water)	50 psi (345 kPa)
Close-Off Pressure	200 psi
Cv	7.4
Weight	0.7 lb [0.3 kg]
Leakage	0% for A to AB
Servicing	maintenance free
	Service Flow Characteristic Controllable Flow Range Size [mm] End Fitting Body Ball Stem Stem Packing Seat Seat O-ring Characterized Disc Body Pressure Rating [psi] Media Temperature Range (Water) Max Differential Pressure (Water) Close-Off Pressure Cv Weight Leakage



# **Application**

This valve is typically used in air handling units on heating or cooling coils, and fan coil unit heating or cooling coils. Some other common applications include Unit Ventilators, VAV box re-heat coils and bypass loops. This valve is suitable for use in a hydronic system with variable flow.

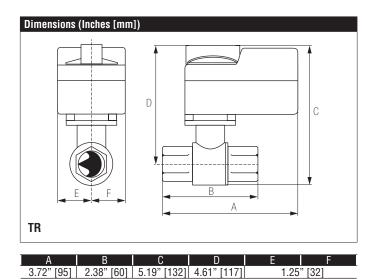
**Suitable Actuators** 

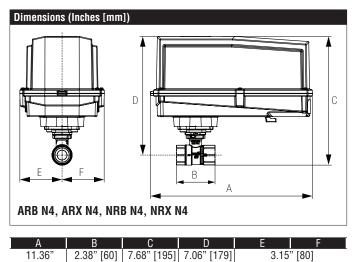
	Non-Spring	Spring
B214	TR, LR, NR	TFR, LF



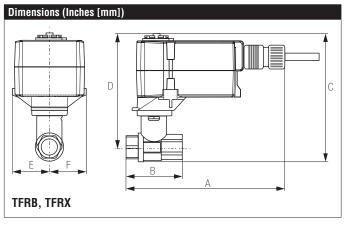
А	В	С	D	Е	F	H1	H2
9.4"	2.38"	5.58"	5" [127]	1.3"	[33]	1.18"	1.1" [28]
[239]	[60]	[142]				[30]	

# B214, 2-Way, Characterized Control Valve Stainless Steel Ball and Stem

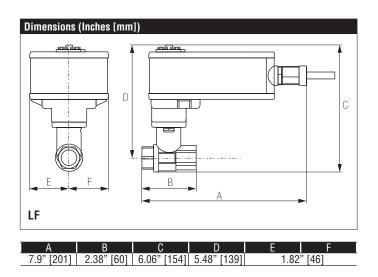




[289]



Δ	В	r	ח	F	F
$\overline{}$	ו ט ו	. 0		L .	
6.59" [167]	2.38" [60]	5.48" [139]	4.71" [120]	1.53	" [38]
			[]		



# LRQX24-MFT On/Off, Non-Spring Return, 24 V





Technical Data				
Technical Data	24.VAC -200/ F0/60 Hz 24.VDC -100/			
Power Supply	24 VAC, ±20%, 50/60 Hz, 24 VDC, ±10%			
Power Consumption Running	13 W			
Power Consumption Holding	1.5 W			
Transformer Sizing	23 VA (class 2 power source)			
Electrical Connection	18 GA plenum rated cable with 1/2" conduit			
	connector protected NEMA 2 (IP54) 3ft [1m]			
	10ft [3m] and 16ft [5m]			
Overload Protection	electronic thoughout 0° to 90° rotation			
Electrical Protection	actuators are double insulated			
Operating Range Y	2 to 10 VDC (default) VDC variable			
Input Impedance	100 k Ω for 2 to 10 VDC (0.1 mA), 500 Ω for 4			
	to 20 mA			
Feedback Output U	2 to 10 VDC, 0.5 mA max, VDC variable			
Angle of Rotation	90°			
Direction of Rotation (Motor)	reversible with built-in switch			
Position Indication	integrated into handle			
Manual Override	external push button			
Ambient Temperature Range	-22°F to 122°F [-30°C to 50°C]			
Storage Temperature Range	-40°F to 176°F [-40°C to 80°C]			
Housing	NEMA 2, IP42, UL Enclosure Type 2			
Agency Listings†	cULus acc. to UL60730-1A/-2-14, CAN/CSA			
	E60730-1:02, CE acc. to 2004/108/EC			
Noise Level (Motor)	max. 52 dB (A)			
Servicing	maintenance free			
Quality Standard	ISO 9001			

<sup>†</sup>Rated Impulse Voltage 800V, Type action 1.B , Control Pollution Degree 3.







### Wiring Diagrams



# X INSTALLATION NOTES



Provide overload protection and disconnect as required.



Actuators may be connected in parallel. Power consumption and input impedance must be observed.



Actuators may also be powered by 24 VDC.



A 500  $\Omega$  resistor (ZG-R01) converts the 4 to 20 mA control signal to 2 to 10 VDC.



IN4004 or IN4007 diode. (IN4007 supplied, Belimo part number 40155).

Only connect common to negative (-) leg of control circuits.



Actuators with plenum cable do not have numbers; use color codes instead.



Meets cULus requirements without the need of an electrical ground connection.



# WARNING! LIVE ELECTRICAL COMPONENTS!

During installation, testing, servicing and troubleshooting of this product, it may be necessary to work with live electrical components. Have a qualified licensed electrician or other individual who has been properly trained in handling live electrical components perform these tasks. Failure to follow all electrical safety precautions when exposed to live electrical components could result in death or serious injury.

