Date created, 10/27/2017 - Subject to change. Belimo Aircontrols (USA), Inc.

B214, **2-Way**, **Characterized Control Valve** Stainless Steel Ball and Stem







WARRANTY

Technical Data	
Service	chilled, hot water, up to 60% glycol
Flow Characteristic	equal percentage
Controllable Flow Range	75°
Size [mm]	0.5" [15]
End Fitting	NPT female ends
Body	forged brass, nickel plated
Ball	stainless steel
Stem	stainless steel
Stem Packing	EPDM (lubricated)
Seat	Teflon® PTFE
Seat O-ring	EPDM (lubricated)
Characterized Disc	TEFZEL®
Body Pressure Rating [psi]	600
Media Temperature Range	0°F to 250°F [-18°C to 120°C]
(Water)	
Max Differential Pressure (Water)	50 psi (345 kPa)
Close-Off Pressure	200 psi
Cv	7.4
Weight	0.7 lb [0.3 kg]
Leakage	0% for A to AB
Servicing	maintenance free
	Service Flow Characteristic Controllable Flow Range Size [mm] End Fitting Body Ball Stem Stem Packing Seat Seat O-ring Characterized Disc Body Pressure Rating [psi] Media Temperature Range (Water) Max Differential Pressure (Water) Close-Off Pressure Cv Weight Leakage



Application

This valve is typically used in air handling units on heating or cooling coils, and fan coil unit heating or cooling coils. Some other common applications include Unit Ventilators, VAV box re-heat coils and bypass loops. This valve is suitable for use in a hydronic system with variable flow.

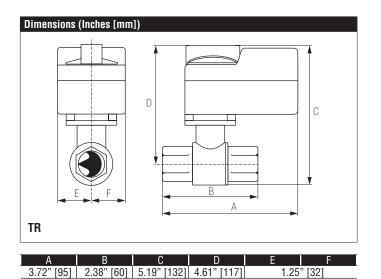
Suitable Actuators

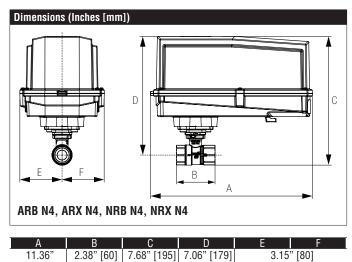
	Non-Spring	Spring
B214	TR, LR, NR	TFR, LF



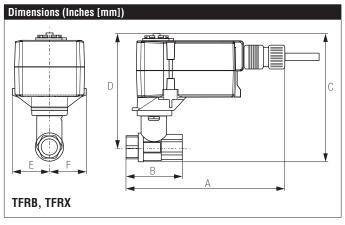
А	В	С	D	Е	F	H1	H2
9.4"	2.38"	5.58"	5" [127]	1.3"	[33]	1.18"	1.1" [28]
[239]	[60]	[142]				[30]	

B214, 2-Way, Characterized Control Valve Stainless Steel Ball and Stem

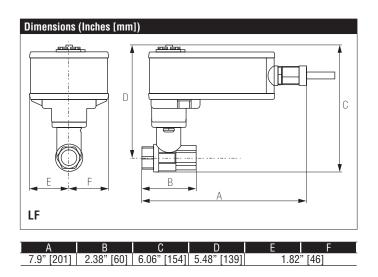




[289]



Δ	В	r	ח	F	F
$\overline{}$	ו ט ו	. 0		L .	
6.59" [167]	2.38" [60]	5.48" [139]	4.71" [120]	1.53	" [38]
			[]		



LRX120-SR

Modulating, Non-Spring Return, 100 to 240 VAC, for 2 to 10 VDC or 4 to 20 mA





Technical Data				
Power Supply	100240 VAC, ±20%, 50/60 Hz			
Power Consumption Running	2.5 W			
Power Consumption Holding	1 W			
Transformer Sizing	4 VA (class 2 power source)			
Electrical Connection	18 GA applicance rated cable with 1/2" conduit connector protected NEMA 2 (IP54) 3ft [1m] 10ft [3m] and 16ft [5m]			
Overload Protection	electronic thoughout 0° to 90° rotation			
Operating Range Y	2 to 10 VDC, 4 to 20 mA w/ ZG-R01 (500 Ω,			
	1/4 W resistor)			
Input Impedance	100 k Ω for 2 to 10 VDC (0.1 mA), 500 Ω for 4			
	to 20 mA			
Feedback Output U	2 to 10 VDC			
Angle of Rotation	90°			
Direction of Rotation (Motor)	reversible with built-in switch			
Position Indication	integrated into handle			
Manual Override	external push button			
Running Time (Motor)	90 sec			
Ambient Temperature Range	-22°F to 122°F [-30°C to 50°C]			
Storage Temperature Range	-40°F to 176°F [-40°C to 80°C]			
Housing	NEMA 2, IP42, UL Enclosure Type 2			
Agency Listings†	cULus acc. to UL60730-1A/-2-14, CAN/CSA E60730-1:02, CE acc. to 2004/108/EC and 2006/95/EC			
Noise Level (Motor)	<35 dB (A)			
Servicing	maintenance free			
Quality Standard	ISO 9001			

†Rated Impulse Voltage 4kV, Type of action 1, Control Pollution Degree 3.





Modulating, Non-Spring Return, 100 to 240 VAC, for 2 to 10 VDC or 4 to 20 mA

Wiring Diagrams



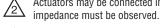
X INSTALLATION NOTES



Actuators with appliance cables are numbered.



Provide overload protection and disconnect as required.



Only connect common to negative (-) leg of control circuits.



A 500 Ω resistor (ZG-R01) converts the 4 to 20 mA control signal to 2 to 10 VDC.

Actuators may be connected in parallel. Power consumption and input



Meets cULus requirements without the need of an electrical ground connection.



WARNING! LIVE ELECTRICAL COMPONENTS!

During installation, testing, servicing and troubleshooting of this product, it may be necessary to work with live electrical components. Have a qualified licensed electrician or other individual who has been properly trained in handling live electrical components perform these tasks. Failure to follow all electrical safety precautions when exposed to live electrical components could result in death or serious injury.

