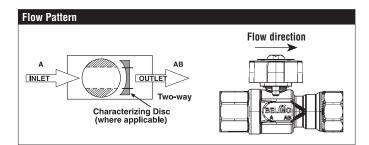
B220HT928, 3/4", High Temperature CCV Stainless Steel Ball and Stem





| Technical Data | | | | |
|---------------------------------------|---|--|--|--|
| Service | high temperature hot water/low pressure | | | |
| Fla Observato Salta | steam, up to 60% glycol | | | |
| Flow Characteristic | A-port equal percentage | | | |
| Controllable Flow Range | 75° | | | |
| Size [mm] | 0.75" [20] | | | |
| End Fitting | NPT female ends | | | |
| Body | nickel plated brass (DZR) P-CuZn35Pb2 | | | |
| Ball | stainless steel | | | |
| Stem | stainless steel | | | |
| Stem Packing | Vition O-ring | | | |
| Seat | ETFE | | | |
| Seat O-ring | EPDM (lubricated) | | | |
| Characterized Disc | ETFE | | | |
| Body Pressure Rating [psi] | 600 | | | |
| Max Inlet Pressure (Steam) | 15 psi | | | |
| Media Temperature Range (Water) | 60°F to 266°F [16°C to 130°C] | | | |
| Media Temperature Range (Steam) | 250°F [120°C] | | | |
| Maximum Differential Pressure (Steam) | 15 psi | | | |
| Max Differential Pressure (Water) | 60 psi partially open ball, 116 psi full open | | | |
| Close-Off Pressure | 200 psi | | | |
| Cv | 9.28 | | | |
| Weight | 0.9 lb [0.4 kg] | | | |
| Leakage | 0% | | | |
| Servicing | maintenance free | | | |



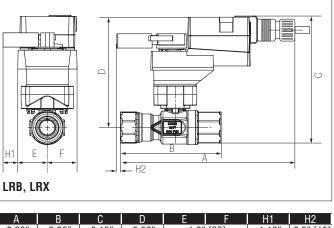
Application

This valve is typically used in air handling units on heating or cooling coils, and fan coil unit heating or cooling coils. Some other common applications include unit ventilators, VAV box re-heat coils and bypass loops. This valve is suitable for use in a hydronic system with variable flow.

This valve is designed to fit in compact areas where on/off, floating point and modulating control is required using 24 VAC.

| Suitable Actuators | | | | | | |
|--------------------|------------|--------|--|--|--|--|
| | Non-Spring | Spring | | | | |
| B220HT928 | LR | LF | | | | |

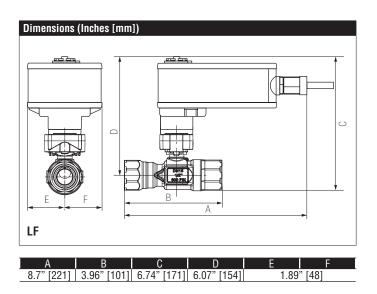
Dimensions (Inches [mm])



| A | В | C | D | E | F | H1 | H2 |
|-------|-------|-------|-------|------|------|-------|-----------|
| 8.32" | 3.96" | 6.15" | 5.59" | 1.3" | [33] | 1.18" | 0.5" [15] |
| [211] | [101] | [156] | [142] | | | [30] | |



B220HT928, 3/4", High Temperature CCV Stainless Steel Ball and Stem





| Technical Data | | | | |
|-------------------------------|--|--|--|--|
| Power Supply | 24 VAC ± 20%, 50/60 Hz, 24 VDC ± 10% | | | |
| Power Consumption Running | 1.5 W | | | |
| Power Consumption Holding | 0.2 W | | | |
| Transformer Sizing | 2.5 VA (class 2 power source) | | | |
| Electrical Connection | 3ft [1m], 18 GA plenum cable with 1/2" conduit connector | | | |
| Overload Protection | electronic thoughout 0° to 90° rotation | | | |
| Input Impedance | 600 Ω | | | |
| Angle of Rotation | 90° | | | |
| Direction of Rotation (Motor) | reversible with built-in switch | | | |
| Position Indication | integrated into handle | | | |
| Manual Override | external push button | | | |
| Running Time (Motor) | 90 sec | | | |
| Ambient Temperature Range | -22°F to 122°F [-30°C to 50°C] | | | |
| Storage Temperature Range | -40°F to 176°F [-40°C to 80°C] | | | |
| Housing | NEMA 2, IP42, UL enclosure type 2 | | | |
| Agency Listings† | cULus acc. to UL60730-1A/-2-14, CAN/CSA E60730-1:02, CE acc. to 2004/108/EC and 2006/95/EC | | | |
| Noise Level (Motor) | <35 dB (A) | | | |
| Servicing | maintenance free | | | |
| Quality Standard | ISO 9001 | | | |
| Auxiliary Switch | 1 x SPDT, 3A resistive (0.5A inductive) @ 250 VAC adj. 0 to 100% | | | |

†Rated Impulse Voltage 800V, Type action 1, Control Pollution Degree 3.



Wiring Diagrams

times installation notes

Provide overload protection and disconnect as required.

Actuators may be connected in parallel. Power consumption and input impedance must be observed.

Actuators may also be powered by 24 VDC.

Actuators Hot wire must be connected to the control board common. Only connect common to neg. (-) leg of control circuits. Terminal models (-T) have no-feedback.

18

 Δ Actuators with plenum cable do not have numbers; use color codes instead.



One built-in auxiliary switch (1x SPDT), for end position indication, interlock control, fan startup, etc.



Apply only AC line voltage or only UL-Class 2 voltage to the terminals of auxiliary switches. Mixed or combined operation of line voltage/safety extra low voltage is not allowed.

Meets $\ensuremath{\mathsf{cULus}}$ requirements without the need of an electrical ground connection.

WARNING! LIVE ELECTRICAL COMPONENTS!

During installation, testing, servicing and troubleshooting of this product, it may be necessary to work with live electrical components. Have a qualified licensed electrician or other individual who has been properly trained in handling live electrical components perform these tasks. Failure to follow all electrical safety precautions when exposed to live electrical components could result in death or serious injury.

