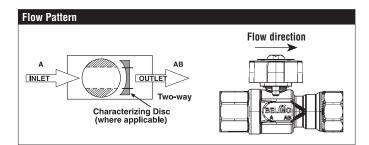
# **B220HT928**, 3/4", High Temperature CCV Stainless Steel Ball and Stem





Technical Data				
Service	high temperature hot water/low pressure			
Fla Observato Salta	steam, up to 60% glycol			
Flow Characteristic	A-port equal percentage			
Controllable Flow Range	75°			
Size [mm]	0.75" [20]			
End Fitting	NPT female ends			
Body	nickel plated brass (DZR) P-CuZn35Pb2			
Ball	stainless steel			
Stem	stainless steel			
Stem Packing	Vition O-ring			
Seat	ETFE			
Seat O-ring	EPDM (lubricated)			
Characterized Disc	ETFE			
Body Pressure Rating [psi]	600			
Max Inlet Pressure (Steam)	15 psi			
Media Temperature Range (Water)	60°F to 266°F [16°C to 130°C]			
Media Temperature Range (Steam)	250°F [120°C]			
Maximum Differential Pressure (Steam)	15 psi			
Max Differential Pressure (Water)	60 psi partially open ball, 116 psi full open			
Close-Off Pressure	200 psi			
Cv	9.28			
Weight	0.9 lb [0.4 kg]			
Leakage	0%			
Servicing	maintenance free			



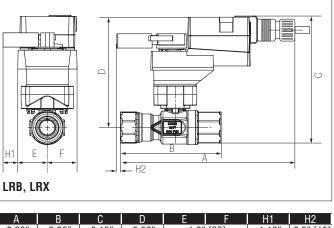
#### Application

This valve is typically used in air handling units on heating or cooling coils, and fan coil unit heating or cooling coils. Some other common applications include unit ventilators, VAV box re-heat coils and bypass loops. This valve is suitable for use in a hydronic system with variable flow.

This valve is designed to fit in compact areas where on/off, floating point and modulating control is required using 24 VAC.

Suitable Actuators						
	Non-Spring	Spring				
B220HT928	LR	LF				

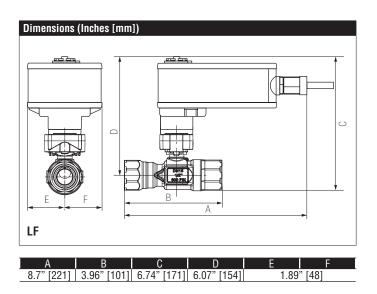
### Dimensions (Inches [mm])



A	В	C	D	E	F	H1	H2
8.32"	3.96"	6.15"	5.59"	1.3"	[33]	1.18"	0.5" [15]
[211]	[101]	[156]	[142]			[30]	



## B220HT928, 3/4", High Temperature CCV Stainless Steel Ball and Stem







Technical Data				
Power Supply	24 VAC ± 20%, 50/60 Hz, 24 VDC ± 10%			
Power Consumption Running	1.5 W			
Power Consumption Holding	0.2 W			
Transformer Sizing	2.5 VA (class 2 power source)			
Electrical Connection	3ft [1m], 18 GA plenum cable with 1/2" conduit connector			
Overload Protection	electronic thoughout 0° to 90° rotation			
Input Impedance	600 Ω			
Angle of Rotation	90°			
Direction of Rotation (Motor)	reversible with built-in switch			
Position Indication	integrated into handle			
Manual Override	external push button			
Running Time (Motor)	90 sec			
Ambient Temperature Range	-22°F to 122°F [-30°C to 50°C]			
Storage Temperature Range	-40°F to 176°F [-40°C to 80°C]			
Housing	NEMA 2, IP54, UL enclosure type 2			
Agency Listings†	CULus acc. to UL60730-1A/-2-14, CAN/CSA E60730-1:02, CE acc. to 2004/108/EC			
Noise Level (Motor)	<35 dB (A)			
Servicing	maintenance free			
Quality Standard	ISO 9001			

 $\ensuremath{\mathsf{TRated}}$  Impulse Voltage 800V, Type action 1.B , Control Pollution Degree 3.



#### Wiring Diagrams

## times installation notes

Provide overload protection and disconnect as required.

Actuators may be connected in parallel. Power consumption and input impedance must be observed.



/2

/6\

Actuators may also be powered by 24 VDC.

Actuators Hot wire must be connected to the control board common. Only connect common to neg. (-) leg of control circuits. Terminal models (-T) have no-feedback.

Actuators with plenum cable do not have numbers; use color codes instead.

Meets cULus requirements without the need of an electrical ground connection.

## WARNING! LIVE ELECTRICAL COMPONENTS!

During installation, testing, servicing and troubleshooting of this product, it may be necessary to work with live electrical components. Have a qualified licensed electrician or other individual who has been properly trained in handling live electrical components perform these tasks. Failure to follow all electrical safety precautions when exposed to live electrical components could result in death or serious injury.

