Date created, 10/27/2017 - Subject to change. © Belimo Aircontrols (USA), Inc.

B309, **3-Way**, **Characterized Control Valve** Stainless Steel Ball and Stem

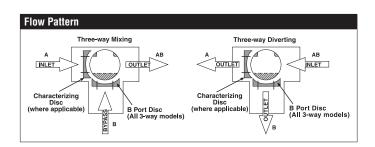






WARRANTY

Technical Data	
Service	chilled, hot water, up to 60% glycol
Flow Characteristic	A-port equal percentage, B-port modified
	for constant common port flow
Controllable Flow Range	75°
Size [mm]	0.5" [15]
End Fitting	NPT female ends
Body	forged brass, nickel plated
Ball	stainless steel
Stem	stainless steel
Stem Packing	EPDM (lubricated)
Seat	Teflon® PTFE
Seat O-ring	EPDM (lubricated)
Characterized Disc	TEFZEL®
Body Pressure Rating [psi]	600
Media Temperature Range (Water)	0°F to 250°F [-18°C to 120°C]
Max Differential Pressure (Water)	50 psi (345 kPa)
Close-Off Pressure	200 psi
Cv	0.8
Weight	0.7 lb [0.3 kg]
Leakage	0% for A to AB, <2.0% for B to AB
Servicing	maintenance free

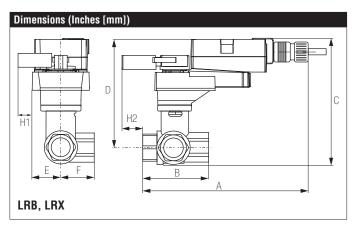


Application

This valve is typically used in air handling units on heating or cooling coils, and fan coil unit heating or cooling coils. Some other common applications include Unit Ventilators, VAV box re-heat coils and bypass loops. This valve is suitable for use in a hydronic system with variable or constant flow.

Suitable Actuators

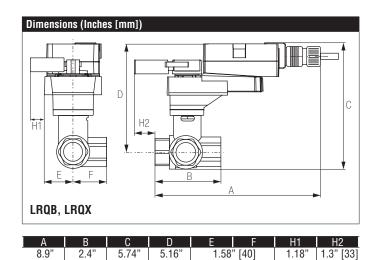
	Non-Spring	Spring
B309	TR, LR, NRB(X)	TFB(X), LF



А	В	C	D	Е	F	H1	H2
8.5"	2.4"	5.19"	4.61"	1.3"	[33]	1.18"	1.1" [28]
[216]	[61]	[132]	[117]			[30]	



Dimensions (Inches [mm])



[146]

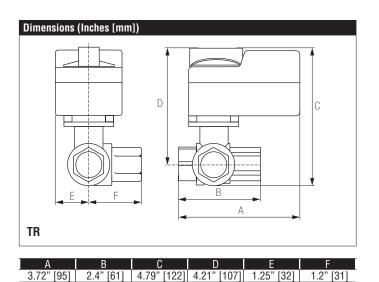
[131]

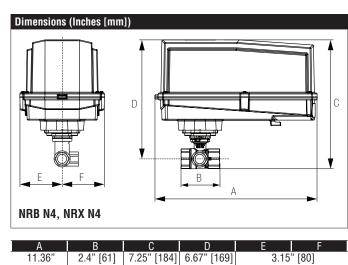
[30]

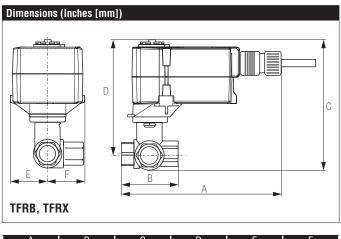
[226]

[61]

E		B	A A		C
LF					
A	ВІ	C I	D I	E I	F
			5.09" [129]	1.82" [46]







[289]

LF24-MFT-S US, Valve Actuator Modulating, Spring Return, 24 V, Multi-Function Technology®







Technical Data				
Power Supply	24 VAC, ±20%, 50/60 Hz, 24 VDC, ±10%			
Power Consumption Running	2.5 W			
Power Consumption Holding	1 W			
Transformer Sizing	5 VA (class 2 power source)			
Electrical Connection	(2) 3ft [1m], 18 GA appliance cables with 1/2" conduit connectors			
Overload Protection	electronic throughout 0° to 95° rotation			
Operating Range Y	2 to 10 VDC, 4 to 20 mA w/ ZG-R01 (500 Ω , 1/4 W resistor), variable (VDC, floating point, on/off)			
Input Impedance	100 k Ω for 2 to 10 VDC (0.1 mA), 500 Ω for 4 to 20 mA, 1500 Ω for PWM, floating point and 0n/Off			
Feedback Output U	2 to 10 VDC, 0.5 mA max, VDC variable			
Angle of Rotation	90°			
Direction of Rotation (Motor)	reversible with built-in switch			
Direction of Rotation (Fail-Safe)	reversible with CW/CCW mounting			
Position Indication	visual indicator, 0° to 95° (0° is full spring return position)			
Running Time (Motor)	150 sec			
Running Time (Fail-Safe)	<25 sec @ -4°F to 122°F [-20°C to 50°C], <60 sec @ -22°F [-30°C]			
Ambient Temperature Range	-22°F to 122°F [-30°C to 50°C]			
Storage Temperature Range	-40°F to 176°F [-40°C to 80°C]			
Housing	NEMA 2, IP54			
Agency Listings†	cULus acc. To UL 873 and CAN/CSA C22.2 No. 24-93			
Noise Level (Motor)	<50 dB (A)			
Noise Level (Fail-Safe)	<62 dB (A)			
Servicing	maintenance free			
Quality Standard	ISO 9001			
Auxiliary switch	1 x SPDT, 3A resistive (0.5A inductive) @ 250 VAC, adjustable 0° to 95°			

[†]Rated Impulse Voltage 800V, Type of action 1.AA, Control Pollution Degree 3 *Variable when configured with MFT options.



LF24-MFT-S US, Valve Actuator

Modulating, Spring Return, 24 V, Multi-Function Technology®





🔀 INSTALLATION NOTES



Actuators with appliance cables are numbered.



Provide overload protection and disconnect as required.

Only connect common to negative (-) leg of control circuits.



Actuators may also be powered by 24 VDC.



A 500 Ω resistor (ZG-R01) converts the 4 to 20 mA control signal to 2 to 10 VDC



Control signal may be pulsed from either the Hot (Source) or Common (Sink) 24 VAC line.



For triac sink the Common connection from the actuator must be connected to the Hot connection of the controller. Position feedback cannot be used with a triac sink controller; the actuator internal common reference is not compatible.



Actuators may be connected in parallel if not mechanically linked. Power consumption and input impedance must be observed.



IN4004 or IN4007 diode. (IN4007 supplied. Belimo part number 40155).



One built-in auxiliary switch (1x SPDT), for end position indication, interlock control, fan startup, etc.



Meets cULus requirements without the need of an electrical ground connection.

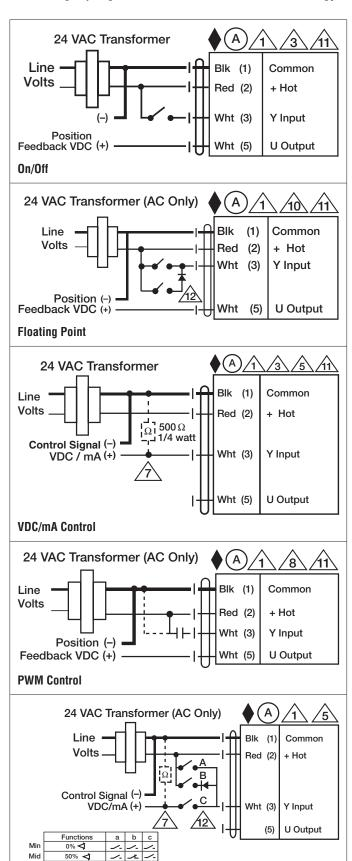


Apply only AC line voltage or only UL-Class 2 voltage to the terminals of auxiliary switches. Mixed or combined operation of line voltage/safety extra low voltage is not allowed.



WARNING! LIVE ELECTRICAL COMPONENTS!

During installation, testing, servicing and troubleshooting of this product, it may be necessary to work with live electrical components. Have a qualified licensed electrician or other individual who has been properly trained in handling live electrical components perform these tasks. Failure to follow all electrical safety precautions when exposed to live electrical components could result in death or serious injury.



Max

100% < Normal Control mode acc. to Y **Override Control**

LF24-MFT-S US, Valve Actuator Modulating, Spring Return, 24 V, Multi-Function Technology®



