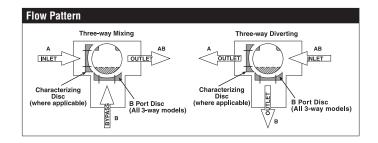
B347, 3-Way, Characterized Control Valve Stainless Steel Ball and Stem





WARRANTY

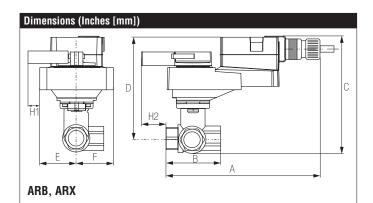
chilled, hot water, up to 60% glycol
A-port equal percentage, B-port modified
for constant common port flow
75°
2" [50]
NPT female ends
forged brass, nickel plated
stainless steel
stainless steel
EPDM (lubricated)
Teflon® PTFE
EPDM (lubricated)
TEFZEL®
400
0°F to 250°F [-18°C to 120°C]
50 psi (345 kPa)
200 psi
29
5.5 lb [2.5 kg]
0% for A to AB, <2.0% for B to AB
maintenance free



Application

This valve is typically used in air handling units on heating or cooling coils, and fan coil unit heating or cooling coils. Some other common applications include Unit Ventilators, VAV box re-heat coils and bypass loops. This valve is suitable for use in a hydronic system with variable or constant flow.

Suitable Actuators			
	Non-Spring	Spring	
B347	ARB(X)	AFB(X)	



A	В	C	D	E	F	H1
10.5"	4.90"	7.73"	5.98"	1.73" [44]	2.6" [66]	0.75" [20]
[267]	[124.5]	[196]	[152]			



[251]

[124.5]

[211]

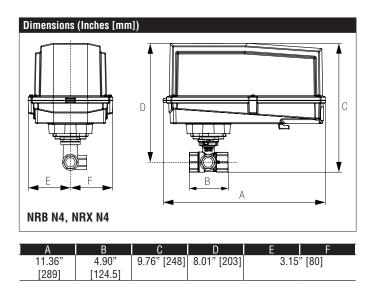
[167]

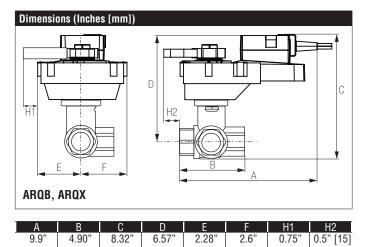
[58]

[66]

[20]

B347, 3-Way, Characterized Control Valve Stainless Steel Ball and Stem





Dimensions (Inches		
AFRB, AFRX		
A B	C D	E F

А	В	C	D	E E	F
11.27"	4.90"	8.36" [212]	6.61" [168]	2.6"	[66]
[286]	[124.5]				



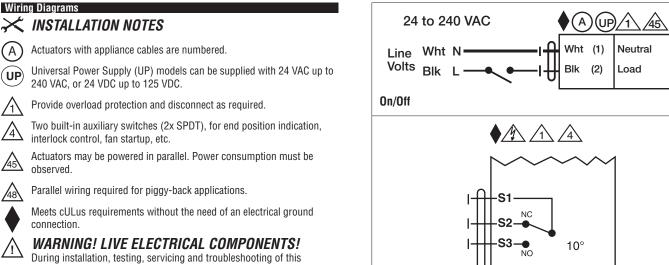


Technical Data	
Power Supply	24240 VAC -20% / +10%, 50/60 Hz,
	24125 VDC ±10%
Power Consumption Running	7 W
Power Consumption Holding	3.5 W
Transformer Sizing	7 VA @ 24 VAC (class 2 power source), 8.5 VA @ 120 VAC, 18 VA @ 240 VAC
Electrical Connection	(2) 3ft [1m], 18 GA appliance cables with 1/2" conduit connectors
Overload Protection	electronic throughout 0° to 95° rotation
Operating Range Y	on/off
Angle of Rotation	90°
Direction of Rotation (Motor)	reversible with CW/CCW mounting
Direction of Rotation (Fail-Safe)	reversible with CW/CCW mounting
Position Indication	visual indicator, 0° to 95° (0° is full spring return position)
Manual Override	5 mm hex crank (3/16" Allen), supplied
Running Time (Motor)	<75 sec
Running Time (Fail-Safe)	20 sec
Ambient Temperature Range	-22°F to 122°F [-30°C to 50°C]
Storage Temperature Range	-40°F to 176°F [-40°C to 80°C]
Housing	NEMA 2, IP54, UL enclosure type 2
Agency Listings†	cULus acc. to UL60730-1A/-2-14, CAN/CSA E60730-1:02, CE acc. to 2004/108/EC and 2006/95/EC
Noise Level (Motor)	<45 dB (A)
Noise Level (Fail-Safe)	<62 dB (A)
Servicing	maintenance free
Quality Standard	ISO 9001
Auxiliary Switch	2 x SPDT, 3A resistive (0.5A inductive) @ 250 VAC, one set at +10°, one adjustable 10° to 90°

†Rated Impulse Voltage 800V, Type of action 1.AA, Control Pollution Degree 3



/48



During installation, testing, servicing and troubleshooting of this product, it may be necessary to work with live electrical components. Have a qualified licensed electrician or other individual who has been properly trained in handling live electrical components perform these tasks. Failure to follow all electrical safety precautions when exposed to live electrical components could result in death or serious injury.

Apply only AC line voltage or only UL-Class 2 voltage to the terminals of auxiliary switches. Mixed or combined operation of line voltage/safety extra low voltage is not allowed.

.

S4

S5

S6

NC

NO

10° to 90°

I

Auxiliary Switches